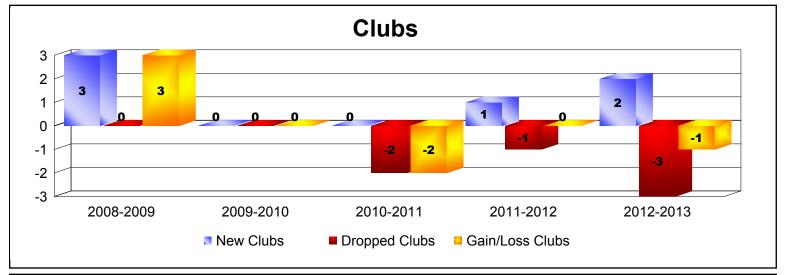
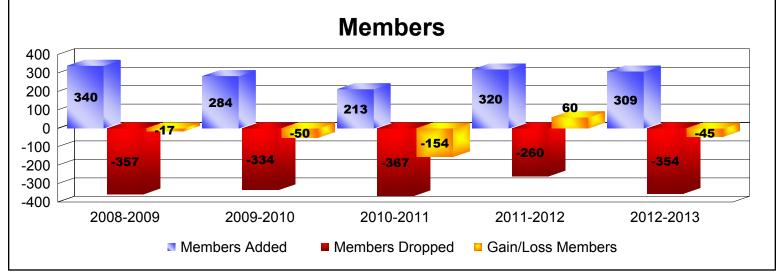
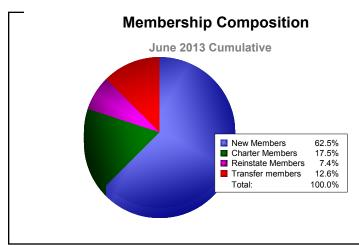
District 35 O

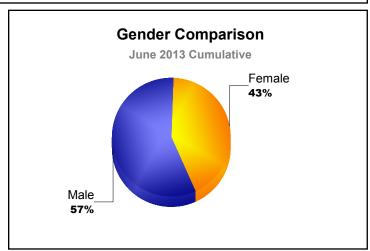
As of June 2013 Cumulative

Year	New Clubs	Dropped Clubs	Gain/ Loss Clubs	New Members	Charter Members	Reinstate Members	Transfer Members	Total Member Added	Total Members Dropped	Gain/ Loss Members
2008-2009	3	0	3	218	88	18	16	340	-357	-17
2009-2010	0	0	0	227	0	17	40	284	-334	-50
2010-2011	0	-2	-2	167	0	12	34	213	-367	-154
2011-2012	1	-1	0	206	47	25	42	320	-260	60
2012-2013	2	-3	-1	193	54	23	39	309	-354	-45
Average	1	-1	0	202	38	19	34	293	-334	-41









MBR0065 Page 1 of 1 9/12/2013 11:20:17AM